



# **M2: Theme Solutions Switcher**

User Guide

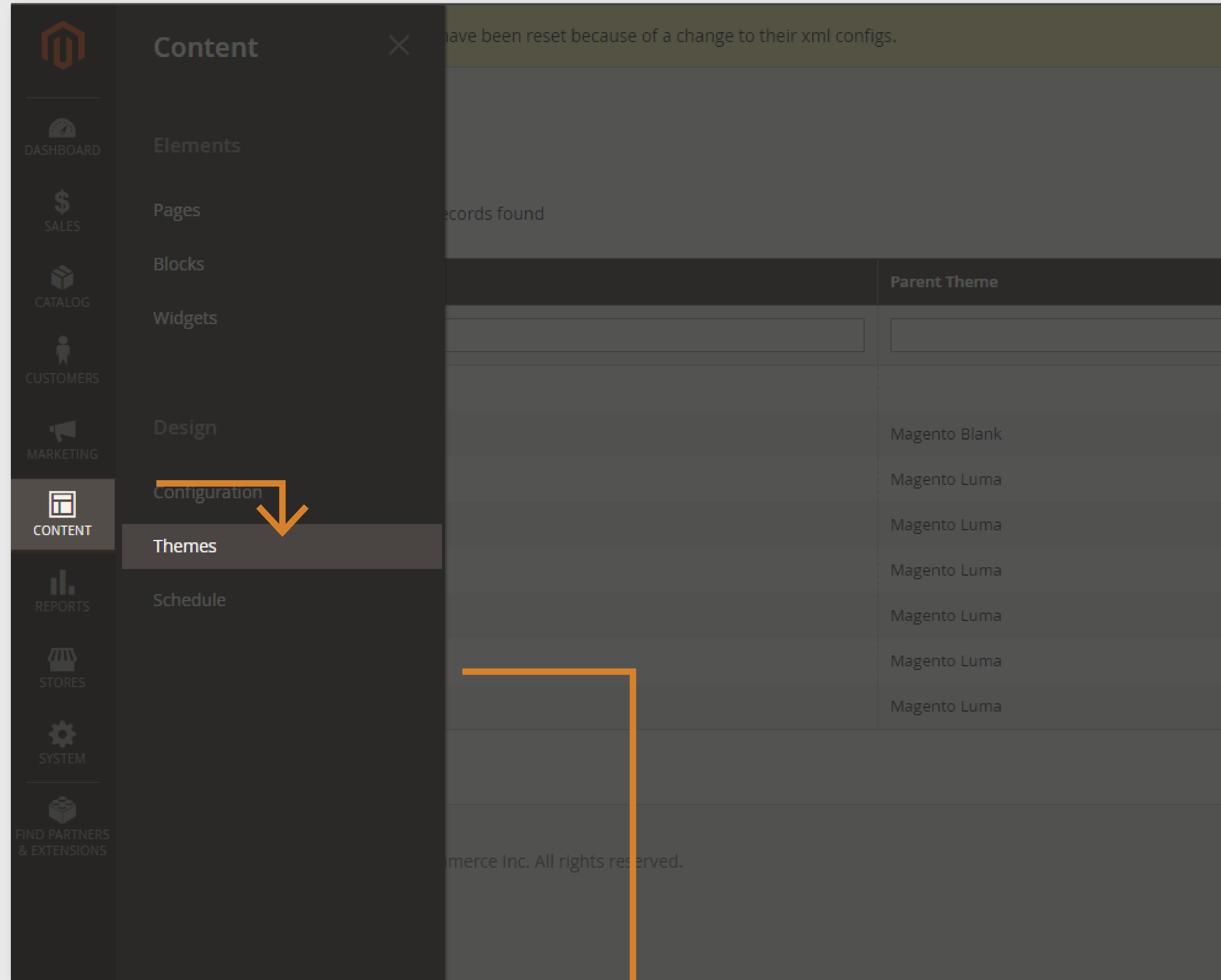
# Table of Contents


Colour Solutions Page .....	3
Design Settings.....	6
Widget Settings.....	9
Colour Solution Elements.....	14



**1 To preview colour solution go  
Content > Themes**

Content  
↓  
Themes





## Themes



admin ▾

Search

[Reset Filter](#)

8 records found

20



per page



1

of 1



Theme Title	Parent Theme	Theme Path
<input type="text"/>	<input type="text"/>	<input type="text"/>
Magento Blank		Magento/blank
Magento Luma	Magento Blank	Magento/luma
Extait Blue Mystery	Magento Luma	Extait/ThemeBlue
Extait Green Harmony	Magento Luma	Extait/ThemeGreen
Extait Orange Energy	Magento Luma	Extait/ThemeOrange
Extait Magic Violet	Magento Luma	Extait/ThemeLilac
Extait Magnificent Black	Magento Luma	Extait/ThemeBlack
Extait Elegant Beige	Magento Luma	Extait/ThemePeach

Click on a colour solution  
to view details.



Copyright © 2018 Magento Commerce Inc. All rights reserved.

Magento ver. 2.2.2


[Report an Issue](#)

← Back

THEME

General

Theme Settings

Parent Theme	Magento Luma
Theme Path	Extait/ThemeBlack
Theme Title	Extait Magnificent Black
Theme Preview Image	

Click the 'Theme Preview Image' to preview the colour solution.

# Design Settings

2 To configure design, go to Admin panel > Content > Configuration

Content  
↓  
Configuration



DASHBOARD

SALES

CATALOG

CUSTOMERS

MARKETING

**CONTENT**

REPORTS

STORES

SYSTEM

FIND PARTNERS & EXTENSIONS

Content

Elements

Pages

Blocks

Widgets

Design

**Configuration**

Themes


Schedule

have been reset because of a change to their xml configs.

records found

	Parent Theme
	Magento Blank
	Magento Luma
	Magento Luma
	Magento Luma
	Magento Luma
	Magento Luma
	Magento Luma

merce Inc. All rights reserved.



Click 'Edit' to configure a colour solution.

Design Configuration

2

admin

Default	Website	Store	Store View	Theme Name	Action
Global				Extait Blue Mystery	<a href="#">Edit</a>
Global	Main Website			Extait Blue Mystery	<a href="#">Edit</a>
Global	Main Website	Main Website Store	Extait Blue Mystery	Extait Blue Mystery	<a href="#">Edit</a>
Global	Main Website	Main Website Store	Extait Elegant Beige	Extait Elegant Beige	<a href="#">Edit</a>
Global	Main Website	Main Website Store	Extait Green Harmony	Extait Green Harmony	<a href="#">Edit</a>
		Main Website Store	Extait Magic Violet	Extait Magic Violet	<a href="#">Edit</a>
Global	Main Website	Main Website Store	Extait Magnificent Black	Extait Magnificent Black	<a href="#">Edit</a>
Global	Main Website	Main Website Store	Extait Orange Energy	Extait Orange Energy	<a href="#">Edit</a>
Global	Main Website	Main Website Store	Luma Default Theme	Magento Luma	<a href="#">Edit</a>

9 records found

Filters

Default View

Columns

20

per page

<

1

of 1

>

Copyright © 2018 Magento Commerce Inc. All rights reserved.

Magento ver. 2.2.2

To apply the proper colour solution, select it from dropdown list and save your configuration.

Extait Green Harmony

2

admin

Scope: Store View

← Back

Save and Continue

Save Configuration

Default Theme

Applied Theme

Extait Green Harmony

↕

Use Default Value

-- No Theme --

Extait Blue Mystery

Extait Elegant Beige

Extait Green Harmony

Extait Magic Violet

Extait Magnificent Black

Extait Orange Energy

Magento Blank

Magento Luma

Default is used. The system default may be modified by third party extensions.

Design Rule

User Agent Rules

User agent exceptions override product and CMS pages rules.

Add New User Agent Rule

Search String	Theme Name	Actions
---------------	------------	---------

i

Search strings are either normal strings or regular expressions (PCRE). They are matched in the same order as entered.  
Examples: Firefox: /^mozilla/i

Select a colour solution.



# Widget Settings

To complete customization you need to add all necessary widgets for applied Colour Solution.

Go to Admin Panel > Content > Widgets > Add Widget

Widgets

← BackReset

WIDGET

Settings

Settings

Type \*

Design Theme \*

-- Please Select --

-- Please Select --

CMS Page Link

CMS Static Block

Catalog Category Link

Catalog New Products List

Catalog Product Link

Catalog Products List

Orders and Returns

Recently Compared Products

Recently Viewed Products

Set 'Type' to the type of widget that you want to create.

Copyright © 2018 Magento Commerce Inc. All rights reserved.

Magento ver. 2.2.3  
[Report an Issue](#)

← Back    Reset

WIDGET

Settings

Settings

Type \* -- Please Select -- ▾

Design Theme \* -- Please Select -- ▲

-- Please Select --

Extait Blue Mystery

Extait Elegant Beige

Extait Green Harmony

Extait Magic Violet

Extait Magnificent Black

Extait Orange Energy

Magento Blank

Magento Luma

Continue

Verify that Design Theme is set to the current theme and tap 'Continue'.

**Duplicate the configurations of the existing widget. (The example of widget creation for Home page)**

Storefront Properties

TypeCMS Page Link▼

Design Package/ThemeExtait Blue Mystery▼

Widget Title \*

Assign to Store Views \*

All Store ViewsMain WebsiteMain Website StoreDefault Store Viewblackblueorangevioletbeigegreen

Sort Order

Sort Order of widget instances in the same container

Storefront Properties

TypeCMS Static Block▼

Design Package/ThemeMagento Luma▼

Widget Title \*Home Page

Assign to Store Views \*

All Store ViewsMain WebsiteMain Website StoreDefault Store Viewblackblueorangevioletbeigegreen

Sort Order0



Sort Order of widget instances in the same container

←

←

←

### Layout Updates

Display on   

Add Layout Update

#### WIDGET

Storefront Properties

Widget Options

### Widget Options

Block \* Not Selected

Select Block...

### Layout Updates

Display on   

Page	Container	Template
<input type="text" value="CMS Home Page"/> 	<input type="text" value="Main Cor"/> 	CMS Static Block Default Template

Add Layout Update

### Widget Options

Block \* Home Page Block

Select Block...

Widgets

Add Widget

Search

Reset Filter

19 records found

20per page1of1

Widget ID	Widget	Type	Design Theme	Sort Order
1	Contact us info	CMS Static Block	Magento Luma	0
2	Footer Links	CMS Static Block	Magento Luma	0
3	Sale Left Menu	CMS Static Block	Magento Luma	0
4	Gear Left Menu	CMS Static Block	Magento Luma	0
5	Men's Left Menu	CMS Static Block	Magento Luma	0
6	Women's Left Menu	CMS Static Block	Magento Luma	0
7	What's New Left Menu	CMS Static Block	Magento Luma	0
8	Women Category Content	CMS Static Block	Magento Luma	0
9	Training Category Content	CMS Static Block	Magento Luma	0
10	Men Category Content	CMS Static Block	Magento Luma	0
11	Gear Category Content	CMS Static Block	Magento Luma	0
12	New Products Category Content	CMS Static Block	Magento Luma	0
13	Sale Category Content	CMS Static Block	Magento Luma	0
14	Home Page	CMS Static Block	Magento Luma	0
15	Performance Fabrics	CMS Static Block	Magento Luma	0
16	Eco Friendly	CMS Static Block	Magento Luma	0
17	Login Info	CMS Static Block	Magento Luma	0
18	Giftcard Category Content	CMS Static Block	Magento Luma	0
19	Home Page	CMS Page Link	Extait Blue Mystery	0

Created widgets are displayed in the Widgets grid



# Colour theme elements

With each colour scheme your store acquires its own style.

Magnificent  
Black

Header colour

Menu moves to the centre



Button colour

Footer Colour

\*All images provided on the front-end view you need to download by yourself.

Colour scheme



Thank you for buying our extension!

In case you have any questions, feel free to contact support:

<https://extait.com/support>